

Roof Rack and Ladders

| Fit Guide - Roof Rack and Awning Adapter | 210 |
|---|-----|
| Thule SmartClamp System | 212 |
| Thule SmartClamp System for TO 6300/6200 Pack | 213 |
| Thule Transformation Kit for SmartClamp System Ducato <2017 | 214 |
| Thule ProBar Flex | 214 |
| Thule Van Ladder 9 Steps | 216 |
| Thule Ladder Fixation Kit | 217 |
| Thule Roof Rails | 218 |
| Thule Ladder 4 Steps | 219 |
| Thule Ladder 5 Steps | 219 |
| Thule Ladder 6 Steps | 220 |
| Thule Ladder Deluxe 6 Steps | 220 |
| Thule Ladder 10 Steps | 221 |
| Thule Ladder Deluxe 11 Steps | 221 |

Fit Guide - Roof Rack & Awning Adapter

Checklist:

- My Van is (based on) a H2 Fiat Ducato, Peugeot Boxer or Citroën Jumper
- Model > June 2006
- The roof should be clear of obstacles within 10 cm from the fix points

The size of my van is >

L2H2

Length: 5.4 m / Height: 2.5 m

TO 6300 Pack - Colour 1



A - I would like an awning



| TO 6300 Pack - Colour 2 |
|-------------------------|
| TO 6300 Pack - Colour 3 |
| TO 6300 Pack - Colour 4 |

| 302425 | |
|--------|--------|
| 302430 | |
| 302439 | |
| | 302430 |

302420

B - I would like a roof rack



| Thule SmartClamp System | 301640 |
|----------------------------------|--------|
| Thule ProBar Flex - High (2 pcs) | 301647 |
| Thule ProBar Flex - Low (2 pcs) | 301648 |

C - I would like an awning and a roof rack



Step 1: Choose your awning (see A)

Step 2: Order Thule SmartClamp System for TO 6300/6200 Pack

Step 3: Choose load bars: High or Low (2 pcs) 301643

High 301647

Low 301648

D - I have an awning (1) and would like to expand with a roof rack



| Thule SmartClamp System | 301643 (2) |
|----------------------------------|------------|
| Thule ProBar Flex - High (2 pcs) | 301647 |
| Thule ProBar Flex - Low (2 pcs) | 301648 |

(1) only compatible with Thule Omnistor Roof Awnings
(2) for older Thule Ducato adapters (two-piece adapter) also order
Thule Transformation Kit for Thule SmartClamp System Ducato <2017 - 301646

E - I have a roof rack and would like to expand with an awning



Awning Thule Omnistor 6300 3.25 m + adapter 301651

Awning colour 1:

Awning cassette: Anodised
Caps: Black
Fabric: Mystic Grey 31















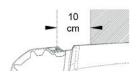



Thule ProBar Flex - Low











| L3H2 Length: 6.0 m / Height: 2.5 m | | L4H2 Length: 6.4 m / Height: 2.5 m | |
|--|-------------|--|-------------|
| TO 6300 Pack - Colour 1 | 302421 | TO 6300 Pack - Colour 1 | 302422 |
| TO 6300 Pack - Colour 2 | 302426 | TO 6300 Pack - Colour 2 | 302427 |
| TO 6300 Pack - Colour 3 | 302431 | TO 6300 Pack - Colour 3 | 302432 |
| TO 6300 Pack - Colour 4 | 302440 | TO 6300 Pack - Colour 4 | 302441 |
| Thule SmartClamp System | 301641 | Thule SmartClamp System | 301642 |
| Thule ProBar Flex - High (2 pcs) | 301647 | Thule ProBar Flex - High (2 pcs) | 301647 |
| Thule ProBar Flex - Low (2 pcs) | 301648 | Thule ProBar Flex - Low (2 pcs) | 301648 |
| Step 1: Choose your awning (see A) | | Step 1: Choose your awning (see A) | |
| Step 2: Order Thule SmartClamp System for TO 6300/6200 Pack | 301644 | Step 2: Order Thule SmartClamp System for TO 6300/6200 Pack | 301645 |
| Step 3: Choose load bars: | High 301647 | Step 3: Choose load bars: | High 301647 |
| High or Low (2 pcs) | Low 301648 | High or Low (2 pcs) | Low 301648 |
| Thule SmartClamp System | 301644 (2) | Thule SmartClamp System | 301645 (2) |
| Thule ProBar Flex - High (2 pcs) | 301647 | Thule ProBar Flex - High (2 pcs) | 301647 |
| Thule ProBar Flex - Low (2 pcs) | 301648 | Thule ProBar Flex - Low (2 pcs) | 301648 |

Awning **Thule Omnistor 6300 3.75 m** + adapter **301652**

Thule Transformation Kit for Thule SmartClamp System Ducato <2017 - 301646

(2) for older Thule Ducato adapters (two-piece adapter) also order

Awning Thule Omnistor 6300 4.00 m + adapter 301652

Thule Transformation Kit for Thule SmartClamp System Ducato <2017 - 301646

(2) for older Thule Ducato adapters (two-piece adapter) also order



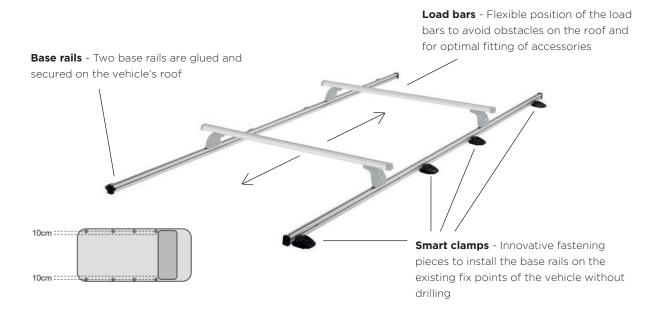


LOAD INFO

Maximum load: 75 kg per set of 2 load bars
L2H2: Maximum total load 150 kg
L3H2: Maximum total load 200 kg
L4H2: Maximum total load 200 kg

Thule SmartClamp System

Easy-to-install roof rack base rails for H2 Ducato/Jumper/Boxer vans from 2007 onwards



INFO

- Easy installation without drilling by mounting the smart clamps to the van's existing fix points
- Base rails are glued onto the vehicle roof and connected to the smart clamps
- Possible to expand the roof rack with a Thule awning, retrofit installation possible (301651/301652)

FEATURES

- Suitable for H2 Fiat Ducato, Peugeot Boxer and Citroën Jumper vans from 2007 onwards
- Van roof should be clear of obstacles within 10 cm of the fix points
- Option to add two or more load bars to allow fitting of roof accessories such as roof boxes and carriers for sports gear (needs to be bought separately)
- Various lengths available for various vehicle models
- Content set:

- L2H2 (301640)
 - L3H2 (301641)
 - L3H2 (301641)
 - L4H2 (301642)
 - L

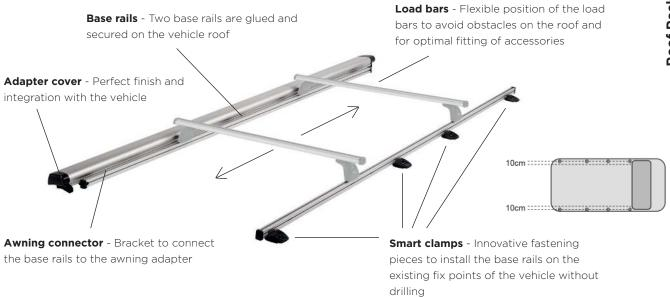
| MODEL | MODEL VEHICLE SIZE | | AWNING LENGTH |
|----------------|--------------------------|--------|---------------|
| Fiat Ducato | L2H2 (L 5.4 m - H 2.5 m) | 150 kg | 3.25 m |
| Peugeot Boxer | L3H2 (L 6.0 m - H 2.5 m) | 200 kg | 3.75 m |
| Citroën Jumper | L4H2 (L 6.4 m - H 2.5 m) | 200 kg | 4.00 m |

| 301640 | Thule SmartClamp System - L2H2 Weigh | |
|--------|--------------------------------------|---------------|
| 301641 | Thule SmartClamp System - L3H2 | Weight: 11 kg |
| 301642 | Thule SmartClamp System - L4H2 | Weight: 12 kg |



Thule SmartClamp System for TO 6300/6200 Pack

Easy-to-install roof rack base rails for H2 Ducato/Jumper/Boxer vans from 2007 onwards in combination with Thule Omnistor 6300 Pack



INFO

- Mounting set if roof rack is bought in combination with the TO 6300 Pack
- Easy installation without drilling by mounting the smart clamps to the van's existing fix points and awning connector to the awning adapter
- Base rails are glued onto the vehicle roof and connected to the smart clamps

FEATURES

- Suitable for H2 Fiat Ducato, Peugeot Boxer and Citroën Jumper vans from 2007 onwards
- Van roof should be clear of obstacles within 10 cm of the fix points
- Compatible with the Thule Omnistor 6300 Pack (needs to be bought separately)
- Compatible with a Thule awning, mounted with the Thule Ducato adapter >2017 (301649/301650)
- Compatible with older Thule Ducato adapters (2-pieces) with the Thule Transformation Kit for Thule SmartClamp System Ducato <2017 (301646)
- Option to add two or more load bars to allow fitting of roof accessories such as roof boxes and carriers for sportsgear (need to be bought separately)
- Various lengths available for various vehicle models
- Content set:
 - L2H2 (301643) 2x base rails of 2.83 m (left/right) + 3x smart clamps + 3x awning connectors + fixation material
 - L3H2 (301644) 2x base rails of 3.44 m (left/right) + 4x smart clamps + 4x awning connectors + fixation material
 - L4H2 (301645) 2x base rails of 3.78 m (left/right) + 4x smart clamps + 4x awning connectors + fixation material

| MODEL | VEHICLE SIZE | MAX. LOAD ROOF RACK | AWNING LENGTH |
|----------------|--------------------------|---------------------|---------------|
| Fiat Ducato | L2H2 (L 5.4 m - H 2.5 m) | 150 kg | 3.25 m |
| Peugeot Boxer | L3H2 (L 6.0 m - H 2.5 m) | 200 kg | 3.75 m |
| Citroën Jumper | L4H2 (L 6.4 m - H 2.5 m) | 200 kg | 4.00 m |

| 301643 | Thule SmartClamp System for TO 6300/6200 Pack - L2H2 | Weight: 9 kg |
|--------|---|----------------|
| 301644 | Thule SmartClamp System for TO 6300/6200 Pack - L3H2 | Weight: 11 kg |
| 301645 | Thule SmartClamp System for TO 6300/6200 Pack - L4H2 | Weight: 12 kg |
| 301646 | Thule Transformation Kit for Thule SmartClamp System Ducato <2017 | Weight: 0.5 kg |

Thule Tranformation Kit for Thule SmartClamp System Ducato <2017

INFO

- When you already have an awning installed and would like to expand it with a roof rack
- Permits you to fit the Thule SmartClamp System to an older Ducato two-piece awning adapter
- Weight: 0.5 kg



RELATED PRODUCT

• Thule SmartClamp System for TO 6300/6200 Pack

Thule ProBar Flex

Roof rack load bars for vans, enabling combination with Thule roof accessories



Thule ProBar Flex - High 301647



Thule ProBar Flex - Low 301648

- Compatible with the Thule SmartClamp System on the vehicle roof
- Flexible position of the load bars on the base rails to avoid obstacles on the roof
- Fits all Thule roof accessories and carriers compatible with the Thule ProBar
- Optional Thule Van Ladder 9 Steps to provide easy access to roof rack and roof-mounted accessories
- The load bars can be locked with a key to prevent theft

| LOAD BARS | HEIGHT (H) | LENGTH (L) | WEIGHT | MAX. LOADING WEIGHT |
|-----------|------------|------------|----------------|---------------------|
| High | 13 cm | 1.50 m | 8.3 kg per set | 75 kg per set |
| Low | 10 cm | 1.50 m | 7.9 kg per set | 75 kg per set |



FEATURES

- Available in two heights
- Thule ProBar Flex High: approx. 13 cm above roof center
- Thule ProBar Flex Low: approx. 10 cm above roof center
- Length: 1.50 m
- Maximum load of 75 kg per set of load bars
- Content:
 - 2x Thule ProBar + sealing rubber
 - 4x feet
 - 4x locks with 2 keys
 - fixation material
 - manual

| 301647 | Thule ProBar Flex - High (2 pcs) |
|--------|----------------------------------|
| 301648 | Thule ProBar Flex - Low (2 pcs) |

NOTE - Thule ProBar Flex - Low is not compatible with the Thule Hullavator Pro

RELATED PRODUCTS

- Thule SmartClamp System
- Thule SmartClamp System for TO 6300/6200 Pack
- Thule Van Ladder 9 Steps

ACCESSORIES

NOTE - Fits all Thule roof accessories and carriers compatible with the Thule ProBar load bars

- Thule Force XT
- Thule Canyon XT
- Thule Hullavator Pro
- Thule Hull-a-Port Aero
- Thule Portage
- Thule Sailboard Rack
- Thule SUP Taxi XT
- Thule Multipurpose Rack
- Thule SnowPack
- Thule SkiClick
- ... See www.thule.com



Thule Van Ladder 9 Steps

Telescopic ladder for easy access to roof-mounted accessories



INFO

- Quick and easy access to roof rack and roof-mounted accessories
- Can easily be fastened to the vehicle wall with extra stability thanks to the included magnetic fixation kit
- Safe and stable on most terrains
- Air pressure system for safe closing
- The Thule Ladder Fixation Kit can also be used to fasten a windscreen or to hang up organizers
- Storage bags included

FEATURES

- Complies with EN-131
- 9 steps, extendable to 2.60 m
- Open partly for lower reach
- Max. weight support: 150 kg
- Max. load for organizers: 10 kg
- \bullet Dimensions: closed LxWxH: 49 x 7 x 75 cm open LxWxH: 49 x 7 x 264 cm
- Weight ladder: 8.1 kg
- Weight fixation kit: 1.2 kg
- Packaging size LxWxH: 65 x 13 x 80 cm
- Content:
 - Thule Van Ladder 9 Steps
 - Thule Ladder Fixation Kit
 - 4 protection patches
 - 2 protection caps
 - 2 organizer fixation parts
 - Storage bag for ladder
 - Storage bag for fixation kit with safe protection for magnetic field

| 301404 | Thule Van Ladder 9 Steps |
|--------|--------------------------|
|--------|--------------------------|



Thule Ladder Fixation Kit

Multiple-purpose magnetic fixation kit that is easy to apply on and remove from steel surfaces





INFO

- Easy to both apply on and remove from steel surfaces (for the magnetic connection a steel surface is required)
- Multi-purpose use for telescopic ladder, organizers and windscreen
- Quick and easy fixation of a telescopic ladder thanks to the pump buckle tensioning system
- Easily attach the Thule Windscreen to the vehicle side without drilling
- Easy to mount the Thule Organizers on various positions on the vehicle sides thanks to the integrated rail

FEATURES

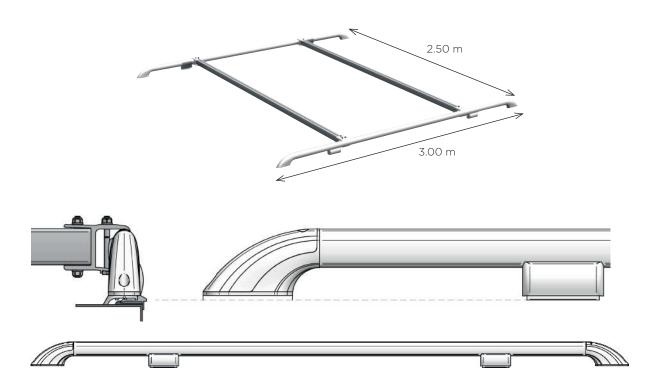
- Max. load for organizers: 10 kg
- Dimensions LxWxH: 66 x 10 x 8 cm
- Weight fixation kit: 1.2 kg
- Packaging size LxWxH: 15 x 15 x 73 cm
- Content:
 - Thule Ladder Fixation Kit
 - 4 protection patches
 - 2 organizer fixation parts
 - Storage bag for fixation kit with safe protection for magnetic field



| 301405 | Thule Ladder Fixation Kit |
|--------|---------------------------|
| | |

Thule Roof Rails

- Standard length 3 meters
- Easily adjustable to required length
- Optional: set of 2 accompanying cross rails in aluminium with a standard length of 2.50 m
- Loading capacity: 70 kg



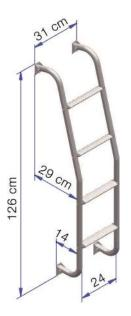
| 307511 | Thule Roof Rails Deluxe - White lacquered (2 pcs) |
|--------|---|
| 307516 | Thule Roof Rails Deluxe - Aluminium (2 pcs) |
| 307499 | Thule Cross Rails for Roof Rails (2 pcs) |



Thule Ladder 4 Steps

INFO

- 4 steps
- Backside mounting on a van
- Material: anodised aluminium
- Stainless steel fastening components
- Extra light and robust



Thule Ladder 5 Steps

- 5 steps
- For indoor use
- Material: anodised aluminium
- Stainless steel fastening components
- Extra light and robust

| 307492 | Thule Ladder 5 Steps |
|--------|-------------------------|
| 30/432 | I IIIUIE Laudei 3 Stebs |

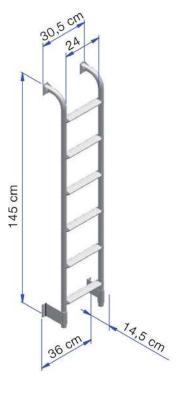


Thule Ladder 6 Steps

INFO

- 6 steps
- Backside mounting
- Material: anodised aluminium
- Stainless steel fastening components
- Extra light and robust

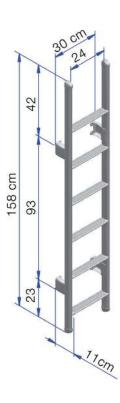
| 307487 | Thule Ladder 6 Steps |
|--------|----------------------|
| | |



Thule Ladder Deluxe 6 Steps

- 6 steps
- Backside mounting
- Material: lacquered aluminium
- Stainless steel fastening components
- Extra light and robust

| 307496 Thule Ladder Deluxe 6 Steps |
|------------------------------------|
|------------------------------------|





Thule Ladder 10 Steps

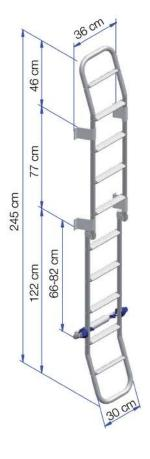
INFO

- 10 steps
- Backside mounting
- Foldable
- Material: anodised aluminium
- Stainless steel fastening components
- Extra light and robust

307488

Thule Ladder 10 Steps



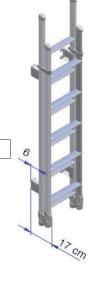



Thule Ladder Deluxe 11 Steps

INFO

- 11 steps
- Backside mounting
- Foldable
- Material: lacquered aluminium
- Stainless steel fastening components
- Extra light and robust

307497 Thule Ladder Deluxe 11 Steps





| |
|------|
| |
| |
| |
| |
| |
| |
| |
| |
| |
| |
| |
| |
| |
| |
| |
| |
| |
| |
| |
| |
| |
| |
| |
| |
| |
| |
| |
| |
| |
| |
| |
| |
| |
| |
| |
| |
| |
| |
| |
| |
| |
| |
| |
| |
| |
| |
| |
| |
| |
| |
| |
| |
| |
| |
| |
| |
| |
| |
| |
| |
| |