

### Awning Tent Accessories

INSTALLATION KITS							
INSTALLATION KITS FOR THULE PANORAMA / THULE RESIDENCE G3							
Thule Transformation Kit 5002/5500/5800							
INSTALLATION KITS FOR THULE QUICKFIT							
Overview	106						
Thule Universal Tent Fixation Kit	107						
Thule Awning Fixation Kit TO 6300/6200/9200	107						
Thule Awning Fixation Kit TO 1200	108						
Thule Tent LED Mounting Rail TO 5200							
Thule Tent LED Mounting Rail TO 6300/6200							
Thule Awning Fixation Kit Fiamma							
Thule Side Tensioning Kit							
Thule Projection Kit	110						
AWNING TENT ACCESSORIES							
Thule Curtains	111						
Thule Mosquito	111						
Thule Windslip 11							

Thule Front Connection Profiles
Thule Luxury Storage Bags

Thule Wheelcover

112

113

113

# Thule Transformation Kit 5002/5500/5800

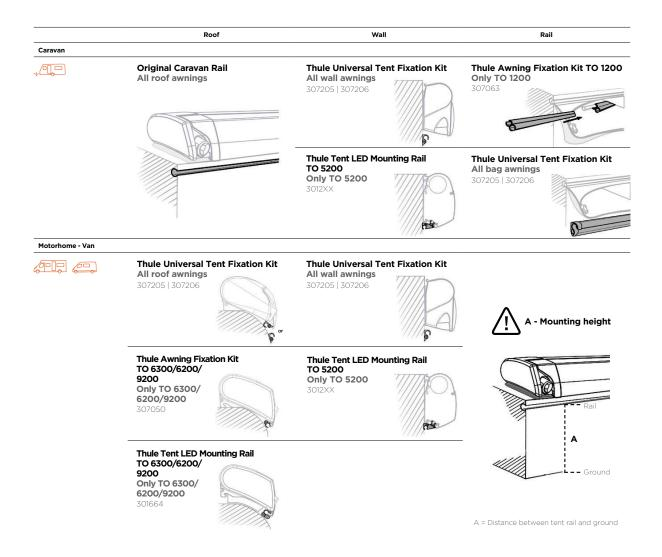
#### INFO

- Only applicable for Thule Panorama and Thule Residence G2 | G3 tents
- This transformation kit provides parts that can change the TO 5003/8000 mounting profiles that are delivered with the tent to the older generation of Thule Omnistor awnings: 5002/5500/5800

309623

Thule Transformation Kit TO 5002/5500/5800

## Installation Kits for Thule QuickFit - Overview





# Thule Universal Tent Fixation Kit

### INFO

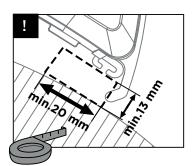
- Universal rail which makes it possible to mount a Thule QuickFit tent on vehicles without a free caravan rail to slide the tent in
- Glued on the awning's cassette or vehicle wall
- Available in 2 colours: white and anthracite
- Content:
  - 1 profile (4.00 m)
  - 2 plastic end caps



307205	Thule Universal Tent Fixation Kit - White
307206	Thule Universal Tent Fixation Kit - Anthracite



### Thule Awning Fixation Kit TO 6300/6200/9200





### INFO

- This profile makes it possible to mount the Thule QuickFit tent on roof awnings Thule Omnistor 6300/6200/9200
- Profile slides into the opening below the awning's cassette and is glued to prevent sliding
- The total length fits the largest Thule QuickFit tent
- Attention:
  - Cannot be combined with the Thule LED Mounting Rail TO 6300/6200/9200 (306777)
  - Minimum space between awning and vehicle must be provided
- Content:
  - 3 profiles (3x 1.30 m)
  - 2 plastic end caps

```
307050
```

Thule Awning Fixation Kit TO 6300/6200/9200

## Thule Awning Fixation Kit TO 1200

### INFO

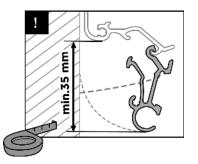
- This kit makes it possible to mount a Thule QuickFit tent on a Thule Omnistor 1200 bag awning
- Double-shaped PVC profiles to slide over the integrated sinew attached at the inner side of the bag awning
- Fits awning lengths until 4.50 m
- One profile has an open channel and can be used in the middle to go around the tension rafter and to slide a tent into
- Content:
  - 5 profiles (5x 1.00 m)



307063

Thule Awning Fixation Kit TO 1200

## Thule Tent LED Mounting Rail TO 5200







### INFO

- This alu profile makes it possible to mount the Thule QuickFit tent on wall awning Thule Omnistor 5200
- The profile is clicked at the bottom of the awning cassette and is fixed with a hex wrench
- It covers the adapters and is provided with a channel to slide the tent in
- Additional space for a Thule LED Strip to have light on the outside even when the awning is closed
- Available in different lengths and 3 colours: white, anodised and anthracite
- Content:
  - aluminium caravan profile
  - 2 end caps
  - diffuse filter for the LED channel

LENGTH	WEIGHT WITHOUT LED	EIGHT WITHOUT LED WEIGHT WITH LED WHITE		ANODISED	ANTHRACITE
3.00 m	1.2 kg	1.4 kg	301250	301255	301260
3.50 m	1.4 kg	1.6 kg	301251	301256	301261
4.00 m	1.6 kg	1.8 kg	301252	301257	301262
4.50 m	1.8 kg	2 kg	301253	301258	301263
5.00 m	2 kg		301254	301259	301278

### RELATED PRODUCT

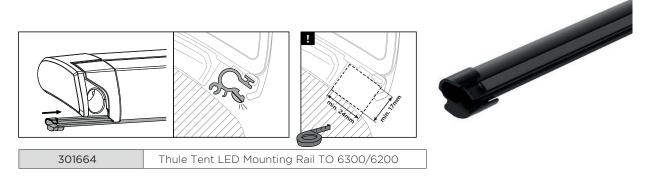
• Thule LED Strip



## Thule Tent LED Mounting Rail TO 6300/6200

#### INFO

- This caravan profile makes it possible to mount the Thule QuickFit tent on roof awnings
- This caravan profile can be slid at the bottom of roof awnings:
  - Thule Omnistor 6300 | 6200 mounted on a van
  - Thule Omnistor 6300 | 6200 | 9200 mounted on a motorhome, only if you have min. 24 mm depth and min.
  - 17 mm height (see figure)
- Provided with a channel which makes it possible to install a Thule tent or to hang up the Thule Organizers
- Makes it possible to have light on the outside even when the awning is closed
- Fits only with the Thule LED Strip Sideways not included
- Colour: anthracite
- Content:
  - 3 profiles (3x 1.30 m) to fit a 4.00 m awning length can be cut to the required length
  - 2 end caps for a perfect finish



### RELATED PRODUCT

• Thule LED Strip Sideways - 301660

## Thule Awning Fixation Kit Fiamma

#### INFO

- This kit makes it possible to mount a Thule QuickFit tent on Fiamma awnings
- Can be used on all tent lengths and secures the tent to the lead rail of the awning
- All Thule Omnistor awnings have a lead rail where the channel has a diameter of 7 mm
- Some other brands have a channel in the lead rail of diameter 5mm, for example Fiamma
- Connection pieces for Thule Omnistor awnings are always provided with the tent
- Content:
  - 8 pieces with sinew 5 mm diameter





## Thule Side Tensioning Kit

### INFO

- Set of 2 fiberglass poles to ensure a better sealing of the Thule QuickFit tent with the vehicle wall
- Mounted at each side of the tent to create extra pression
- Length: 2.80 m
- Content:
  - 2 fiberglass poles



307053

Thule Side Tensioning Kit

## Thule Projection Kit

### INFO

- This kit makes it possible to mount a Thule QuickFit tent on awnings with a projection larger than 2.50 m (2.75 3.00 m)
- Content:
  - 8 straps to attach to the existing straps on the tent



307052

Thule Projection Kit 2.75 m - 3.00 m

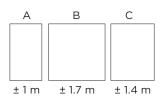
2020



# Thule Curtains

### INFO

- Optional for Thule Veduta, Thule Panorama and Thule Residence G2 | G3 tents
- Curtains are made of 65% polyester and 35% viscose
- Available in grey
- The fabric can be ironed and washed at 50°





	Set	А	В	С	Tent	Tent length	
301563	Set 1	4	2	0	Thule Residence G3	3.00 m - 4.00 m	
	Set I				Thule Panorama	3.00 m - 4.50 m	
301564	Set 2	2	2	2	Thule Residence G3	4.25 m - 5.00 m	
301565	Set 3	6	2	0	Thule Residence G3	5.50 m - 6.00 m	
					Thule Panorama	5.00 m - 6.00 m	
					Thule Veduta	4.00 m - 5.00 m	

## Thule Mosquito

### INFO

- Optional for Thule Panorama and Thule QuickFit awning tents
- Thanks to the modular panels of the Thule Panorama and Thule QuickFit tent, all panels can be unzipped and replaced by a panel made of mosquito mesh for extra ventilation
- Available for the side or the front
- Content:
  - 1 mosquito screen panel for side or front (see overview of Thule Panorama fronts to know which fronts are suitable for a mosquito screen)



THULE PANORAMA				
309930	Thule Mosquito - Side			
309931	Thule Mosquito - Front 4.00 m - 6.00 m			

THULE QUICKFIT					
309925	Thule Mosquito - QuickFit Side				
309926	Thule Mosquito - QuickFit Front 2.60 m				
309927	Thule Mosquito - QuickFit Front 3.10 m / Ducato 3.00 m				
309928	Thule Mosquito - QuickFit Front 3.60 m				

## Thule Windslip

### INFO

- Included for Thule Veduta, Thule Panorama and Thule Residence G3 tents (with front panel) and optional for Thule Residence G2 tent
- Durable PVC windslip with a sewn kador to close the gap between the vehicle and the ground to prevent the wind from entering
- Can be mounted in the caravan rail or in an optional rail attached to the vehicle wall
- Different lengths available
- Height: 75 cm
- Content:
  - windslip
  - pegs



AWNING TENT LENGTH										
3.00 m	3.25 m	3.50 m	3.75 m	4.00 m	4.25 m	4.50 m	5.00 m	5.50 m	6.00 m	
309613	309614	309615	309616	309617	309697	309618	309619	309620	309621	

## Thule Wheelcover

### INFO

- Included for Thule Veduta and Thule Panorama Ducato H2 and optional for the other models of Thule Panorama and Thule Residence G2 | G3 tents
- Durable PVC wheelcover to cover your wheel to prevent the wind from entering
- Mounted with push buttons attached to the vehicle



307397

Thule Wheelcover

2020



## Thule Front Connection Profiles

### INFO

- Optional for Thule Veduta and Thule Residence G3 tents
- Double-shaped connection profiles to slide in the integrated rope attached at the upper side of the front panel of the tent
- Possible to slide in a Thule Sun Blocker G2 front
- Content:
- 6 profiles (6 x 1.00 m)





Thule Front Connection Profiles

### Thule Luxury Storage Bags

### INFO

- Included for Thule Veduta, Thule Panorama and Thule Residence G3 tents
- Two black luxury bags to store the mounting profiles, the tent,
- pegs and pins, ...
- Made from high quality polyester
- Content:
  - 1 large bag: 20 x 30 x 120 cm (for front and side panels)
  - 1 small bag: 20 x 20 x 130 cm (for mounting profils and fixation material)



307139

Thule Luxury Storage Bags

